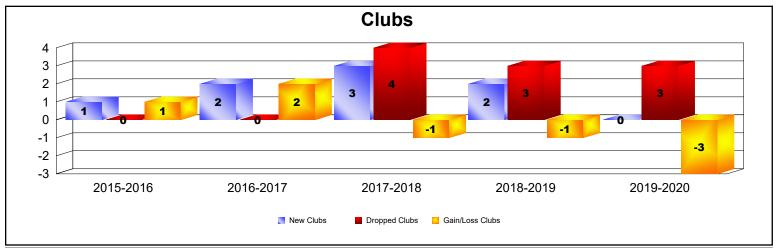
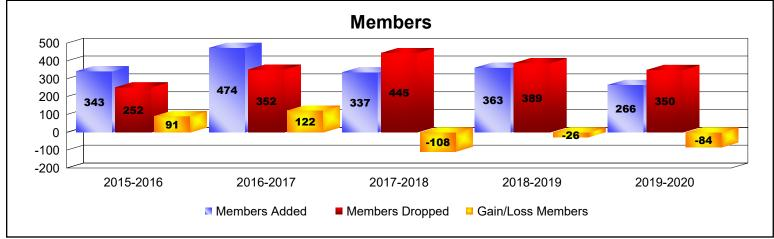
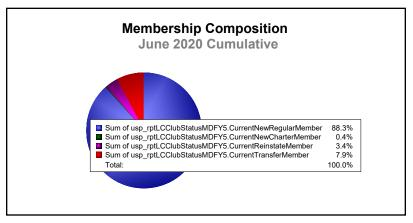
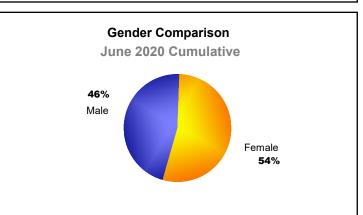
Multiple District 60

Year	New Clubs	Dropped Clubs	Gain/ Loss Clubs	New Members	Charter Members	Reinstate Members	Transfer Members	Total Member Added	Total Members Dropped	Gain/ Loss Members
2015-2016	1	0	1	272	40	26	5	343	252	91
2016-2017	2	0	2	399	52	17	6	474	352	122
2017-2018	3	4	-1	216	95	19	7	337	445	-108
2018-2019	2	3	-1	241	63	52	7	363	389	-26
2019-2020	0	3	-3	235	1	9	21	266	350	-84
Average	2	2	0	273	50	25	9	357	358	-1









MBR0065 Page 1 of 1 9/9/2020 2:55:58AM